Isn't it time to see what you've been missing?









The world's most sophisticated laser cataract surgery system

ABOUT

cataracts and cataract surgery

CATALYS®

Precision Laser System

A cataract is a common condition in which the normally clear lens of the eye becomes increasingly cloudy. Compared to vision with a clear lens, your vision with a cataract may look fuzzy, colors might be muted, and you may experience difficulty reading signs while driving at night.





Vision with cataracts.

Vision without cataracts.

The symptoms of cataracts are progressive and can not be corrected with glasses or contacts. When symptoms become bothersome or limit your daily activities, it's time to consider treatment.

Treatment for cataracts involves a simple surgery to remove the cataract and replace it with an artificial lens that can restore clear vision. Cataract surgery is the most common surgical procedure worldwide and is very safe and successful.

Many of the steps of cataract surgery that are traditionally performed using handheld instruments can now be completed using the precision of a laser. The CATALYS® Precision Laser System—developed in the heart of Silicon Valley—is the world's most sophisticated laser cataract surgery system. Thousands of patients have been successfully treated.



Using CATALYS, your surgeon can provide you with a highly customized, more accurate, and gentle treatment.

KEY BENEFITS

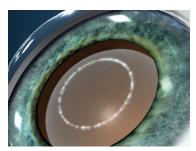
for patients

Customization with 3D imaging

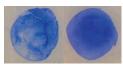
Like a fingerprint, every eye has a unique size and shape. Prior to treatment, CATALYS images your eye and makes precise 3D maps of relevant structures. This enables your surgeon to create a tailored treatment plan that is customized for your eye.

Laser precision


Your surgeon can use CATALYS to create a perfectly sized, shaped and centered circular opening to access and remove the cataract. This precise incision helps your surgeon place the new artificial lens exactly where intended.



Location of Circular Opening



Created by Hand




Created with CATALYS Laser

Clinical studies have shown that this opening is approximately 10 times more accurate when performed with CATALYS than what is achievable by hand.^[1,2]

Gentle approach

Your surgeon can use the laser to soften the hard cataract. Softening the lens with the CATALYS laser enables your surgeon to remove the cataract more gently and

with significantly less ultrasound energy than is used in traditional manual cataract surgery. This gentle, low energy approach reduces inflammation and helps speed visual recovery.^[3,4,5]




Lens Softening with CATALYS Laser

May decrease need for glasses

If you desire to see well without glasses or

contacts after surgery, ask about your options. Your surgeon may recommend a tailored treatment that could include precise CATALYS laser incisions in the cornea and a specific lens implant type.



Corneal Incision with CATALYS Laser

Lens implant types:

- monofocal lens for vision at one distance
- multifocal or accommodating lens for near, intermediate and far vision
- toric lens for correcting higher levels of astigmatism

WHAT TO EXPECT



"It was so easy, and it was done so quickly. You don't feel anything at all, and you have this amazing vision afterwards."

Patricia, CATALYS Patient

Quick treatment:

Cataract surgery usually takes less than 30 minutes. The CATALYS laser portion of treatment usually takes just a few minutes.

Comfort:

You can expect little or no discomfort during treatment and after surgery. During the laser portion, patients describe seeing a kaleidoscope of lights.

Speedy recovery:

Most people resume normal activities the very next day. And your sight may continue to improve for several days or weeks after surgery.



Ask your doctor if laser cataract surgery with the **CATALYS® Precision Laser System** is right for you.



Left to right: Dr. Tauber, Dr. Gessler, Dr. Owsiak, Dr. Ohly, Dr. Scott.



Mercy Eye and Ear Center

Mercy Clinic-Eye Specialists is proud to offer patients the world's most sophisticated laser cataract system at the same cost as traditional cataract surgery. Mercy is committed to improving access to innovative medical care. We are proud to be the first location in the nation offering this procedure to all patients at no additional costs. With two Catalys lasers on site, patients have ready access to this advanced technology along with a team of experienced and caring physicians.



Mercy Clinic Eye Specialists Ophthalmology -Surgery Center 1229 E. Seminole, Ste 420 (4th Floor) Springfield, MO 65804 Phone: (417) 820-9393

www.mercy.net/lasercataractsurgery

Indications for Use

The **OptiMedica CATALYS Precision Laser System** is indicated for use in patients undergoing cataract surgery for removal of the crystalline lens. Intended use in cataract surgery includes anterior capsulotomy, phacofragmentation, and the creation of single plane and multi-plane are cuts/incisions in the cornea, each of which may be performed either individually or consecutively during the same surgery.

Contraindications, warnings, precautions and adverse events are listed in the CATALYS Precision Laser System Operator Manual. Your doctor will be able to discuss these topics with you.

References

- Friedman, NJ, et al, "Femtosecond Laser Capsulotomy," Journal of Cataract & Refractive Surgery, 2011 July, 37(7): 1189-1198
- ² Palanker, D., et al., "Femtosecond Laser-Assisted Cataract Surgery with Integrated Optical Coherence Tomography," Science Translational Medicine, Vol 2 Issue 58: 1-9 (2010)
- ³ Burkhard HD, "The synergy of MICS and femtosecond lasers: The future of small incision cataract surgery" Ophthalmology Times Europe, 2012 April; Vol 8 Issue 3
- Burkhard HD, "Femtosecond cataract surgery outcomes: an advance or not?" Proceedings from the XXX Congress of the European Society of Cataract and
- Refractive Surgery in Milan, Italy. September 2012. Vote, Brendan, Presentation at AUSCRS 2012.

CATALYS[®] is a registered trademark of OptiMedica Corporation.

© 2013 OptiMedica.

INVISIBLE LASER RADIATION
AVOID EVE OR SWIN EMPOSURE TO
DISCUSSED TO
CLASS 4 LASER PRODUCT

VIDENT LISENCE LASE CLASS 4 LASER PRODUCT

VIDENT LISENCE LASE CLASS 4 LASER PRODUCT

AVOIDED TO SOME CLASS AND CONTROL OF THE CONTROL CAN CAN COM-